
MATT SERIES

S A N V T c e r a m i k









10001-HL




10001-L









 $\frac{\text{DIGITAL}}{\text{WALL TILES}} / \frac{\text{WATT}^{\chi}}{\text{FINISH}}$



10007-HL











 $\frac{\text{DIGITAL}}{\text{WALL TILES}} / \text{IVI ATT}^{\chi}$



10009-HL-A



10009-D






Ħ Ø






 $\frac{\text{DIGITAL}}{\text{WALL TILES}} / \text{IMATT}^{\chi_{\chi}}_{\text{FINISH}}$




10012-HL











 $\frac{\text{DIGITAL}}{\text{WALL TILES}} / \text{MATT}^{\chi_{\chi}}_{\text{FINISH}}$




10020-HL











 $\frac{\text{DIGITAL}}{\text{WALL TILES}} / \frac{\text{WATT}^{\chi_{\chi}}}{\text{FINISH}}$




10025-HL












#

\$



Matching Floor Available in 300 x 300 mm



oplicatio

Ħ 🕲






10043


LT
















8


*





B

*











10048



HL



DK





